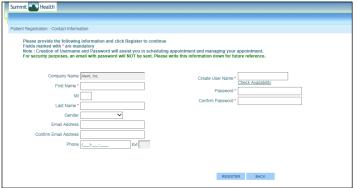
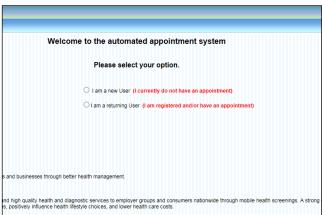
Summit Health

Health Screening - Participant Sign-up

Participant Registration

- 1. Go to the URL provided by your Employer
- 2. Select "I am a new User"



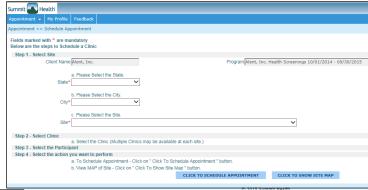


3. Fill in all fields marked with an asterisk

*If you provide an email address, you will receive an appointment confirmation/reminder

Schedule Appointment

- 4. Select the state, city, and site where you wish to schedule your appointment
- 5. Select the available clinic you wish to schedule your appointment at
- 6. Click "Click to Schedule Appointment"



- Step 1 Select Site

 Clerr Name Blent, Inc.

 a Please Select the State.

 State Present/varian

 D Please Select the State.

 State Present/varian

 State Present/varian

 Step 2 Select Clinic

 Step 2 Select Clinic

 Step 3 Select the Participant

 Step 3 Select the Participant

 Step 3 Select the State State Presidence of the State State
- 7. Click on a desired time slot that says "Click here to schedule a time slot"
- 8. An appointment confirmation page will come up. Once the questions are answered, click "Confirm Appointment"
- 9. You will see a "Your appointment has been booked" message appear. Your appointment is then confirmed.